



IFRS 17

On SAP Business One® & SAP Analytics Cloud®

The Future Insurance Accounting

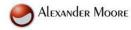
September 2019



IFRS 17 through SAP Business One and SAP Analytics Cloud brings:

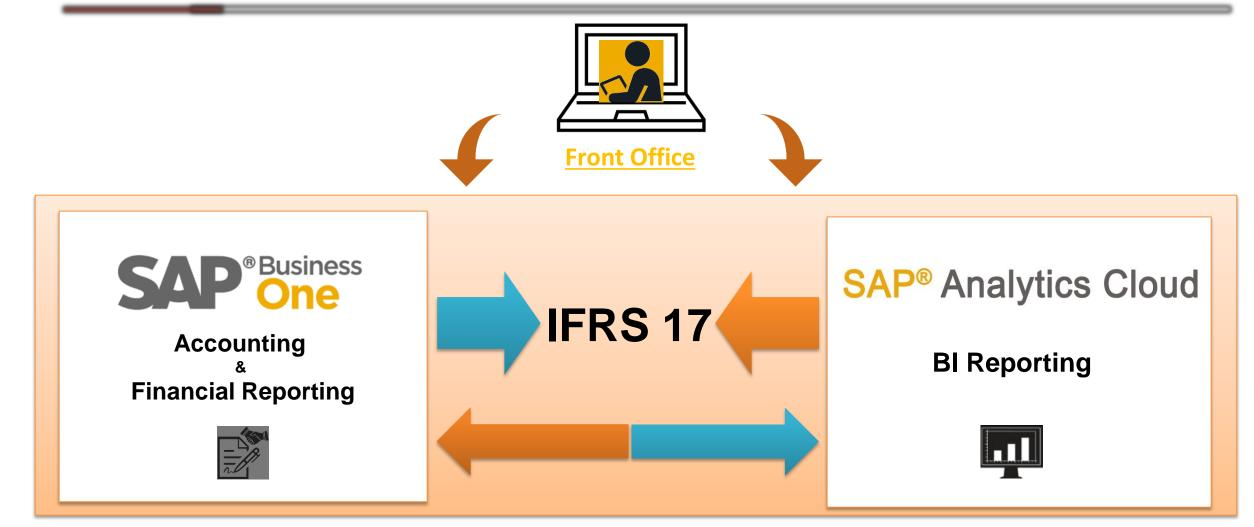
<u>Ease</u>	The solution is easily Integrated with any ERP. Cloud & on Premise deployment is fully supported.
<u>Smartness</u>	Deeper insights into IFRS accounts with Big Data Analytics. Provides Real-Time visibility into your business.
Improved Forecasts	The best and most appropriate estimates with fulfillment Cash Flows.
<u>Future</u>	Is the Future Financial solution, with IFRS Calculation Engines, Risk Adjustment methodology and Contractual Service Margin (CSM).
<u>Simplicity</u>	SAP Business One® & SAP Analytics Cloud ® is a powerful solution, which simplifies the IFRS 17 complexity with automated processes and user-friendly interface.
Innovation	Digitize IFRS reporting, leverage Big Data and the Internet of Things in real time, leading the company to the Digital Transformation.





Compatible

IFRS 17 on SAP Business One® & SAP Analytics Cloud®

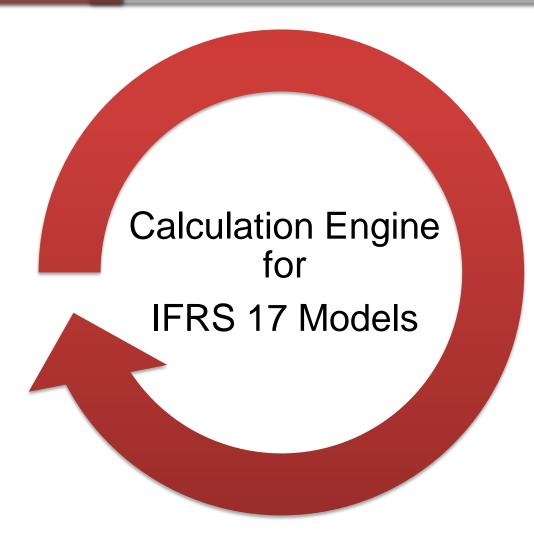






With all IFRS Models

IFRS 17 on SAP Business One® & SAP Analytics Cloud®



- Building Block Approach (BBA)
- Premium Allocation Approach (PAA)
- Variable Fee Approach (VFA)



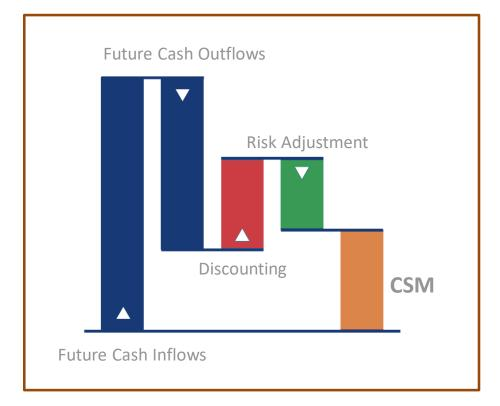


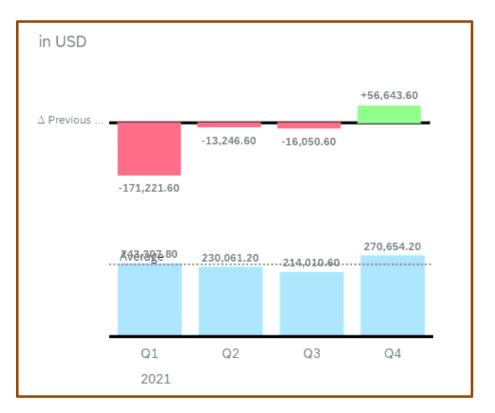
And CSM Calculation Engine IFRS 17 on SAP Business One® & SAP Analytics Cloud®

Contractual Service Margin

Available for both approaches:

- **Building Block Approach**
- Variable Fee Approach







www.alexandermoore.com



Real Time Financial Statements |FRS 17 on SAP Business One® & SAP Analytics Cloud®



SAP Analytics Cloud® BI Reporting

- Balance Sheet
- Profit and Loss Statement
- Risk Adjustments





To plan and analyze better

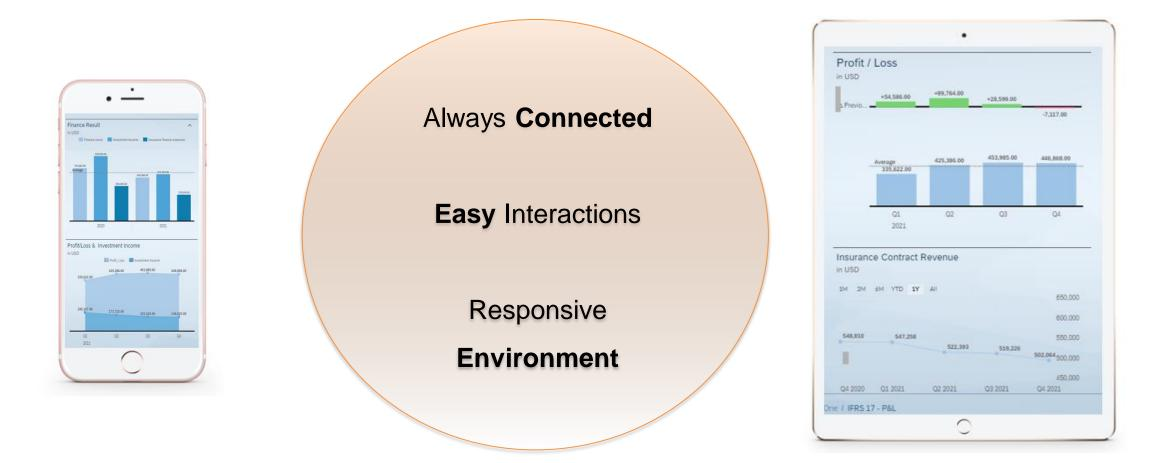
A great number of advanced BI Tools are available with SAP Analytics Cloud :

- Real time reporting
- Machine Learning
- Multiple Scenarios creation
- Policies Premiums Cash Inflow
- Claims Outflows and Forecasting
- Personalized and easily adjustable IFRS reporting

Cash Inflows (Premiums) & Forecast in USD				
1M 3M 6M YTD 1Y	All			Q1 2020
2,862,233	2,564,559	2,309,015	2,397,691	3,000,000 2,500,000 19,036.3 2,000,000 1,500,000
Q1 2021 Q2 2	2021 Q3	2021 Q4	2021 Q1	. 2022
Q1 2020	Q3 2020	Q1 2021	Q3 2021	Q1 2022











With SAP Business One[®] & SAP Analytics Cloud[®] Insurance Companies are:

- In line with the most **Modern Accounting** approach.
- Able to **Control**, **Manage** and **Visualize** big volume of Data.
- Using the latest **Calculation** Methods for **IFRS 17.**
- Using Enhanced **Real-Time** BI (reporting).
- Reliably meeting the **Audit** requirements.
- Generating **Cash Flows** for both actual and estimated Data.
- Able to build a **Strategic approach** based on the created **Scenarios**.



